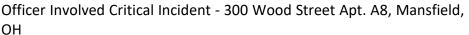
# THE STATE OF THE PARTY OF THE P

### Ohio Attorney General's Office Bureau of Criminal Investigation

**Investigative Report** 







Investigative Activity: James Haynes Autopsy Report

Activity Date: November 15, 2021 Authoring Agent: SA Cory Momchilov #64

On November 15, 2021, Special Agent (SA) Cory Momchilov (Momchilov) received the autopsy report for James Haynes from the Richland County Corner's Office.

The autopsy was performed at the Montgomery County Coroner's Office on July 31, 2021, by Mary Goolsby, M.D.

SA Momchilov reviewed the report and summarized the following:

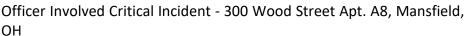
- 1. Multiple (two) gunshot wounds of the head and neck:
  - A. Indeterminate-range gunshot wound of the left lateral upper lip:
    - -Entrance wound: Left lateral upper lip.
    - -No projectile recovered from the body.
    - -Exit wounds: Right lateral upper perioral area and right lower cheek.
    - -Direction: Left to right, slightly front to back, with minimal vertical deviation.
  - B. Indeterminate-range gunshot wound of the left posterolateral base of the neck:
    - -Entrance wound: Left posterolateral base of neck.
    - -Projectile fragment recovered from within the subcutaneous soft tissues within the wound track on the right lateral base of the neck.
    - -Exit wound: Right lateral base of the neck.
    - -Direction: Left to right, back to front and slightly downward.

# STATE WALL OTHER

### Ohio Attorney General's Office Bureau of Criminal Investigation

**Investigative Report** 

2021-1772





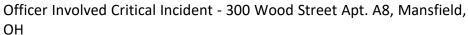
- 2. Multiple (at least three) gunshot wounds of the torso:
  - A. Indeterminate-range gunshot wound of the anterior right upper chest:
    - -Indeterminate entrance/exit wounds: Anterior right upper chest.
    - -No projectile recovered from body.
    - -Direction: Could not be determined.
  - B. Indeterminate-range gunshot wound of the anterior right lower chest:
    - -Entrance wound: Anterior right lower chest.
    - -Projectile recovered from within the subcutaneous soft tissues of posterolateral right upper abdomen.
    - -No exit wound found on the body.
    - -Direction: Left to right, front to back and downward.
  - C. Indeterminate-range superficial graze gunshot wound of the posterior right shoulder:
    - -Superficial graze gunshot wound of indeterminate entrance/exit.
    - -Posterior right shoulder.
    - -No projectile recovered from the body.
    - -Direction: Could not be determined.
  - D. Gunshot exit wound of undetermined entrance:
    - -Anterior base of the penis.
  - E. Gunshot wound of undetermined entrance/exit of the right scrotum:
    - -Wound path: Skin and subcutaneous soft tissues of the right scrotum.
    - -Direction: Could not be determined.

## THE STATE OF THE S

### Ohio Attorney General's Office Bureau of Criminal Investigation

**Investigative Report** 

2021-1772





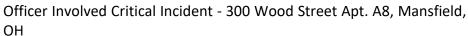
- 3. Multiple (five) gunshot wounds of the upper extremities:
  - A. Indeterminate-range gunshot wound of the proximal posterior left upper arm:
    - Entrance wound: Proximal posterior left upper arm.
    - Projectile fragments (quantity: two) recovered from musculature of the left axilla.
    - Exit wounds: Left axilla.
    - -Direction: Slightly left to right, back to front, and slightly downward.
  - B. Indeterminate-range gunshot wound of the medial right upper arm (proximal):
    - -Entrance wound: Medial right upper arm.
    - -Projectile recovered from musculature of the right upper arm.
    - -No exit wound identified on the body.
    - -Direction: Generally left to right.
  - C. Indeterminate-range gunshot wound of the medial right upper arm (distal):
    - -Entrance wound: Medial right upper arm (distal).
    - -Projectile recovered from musculature of the right upper arm.
    - -No exit wound identified on the body.
    - -Direction: Generally left to right.
  - D. Indeterminate-rage superficial graze gunshot wound of the left elbow:
    - -No projectile recovered from the body.

# STATE OF THE PARTY OF THE PARTY

### Ohio Attorney General's Office Bureau of Criminal Investigation

**Investigative Report** 







- E. Indeterminate-range gunshot wound of the medial right palm:
  - -Entrance wound: Medial right palm.
  - -Projectile fragments (quantity: three) recovered from subcutaneous soft tissues of the medial right palm.
  - -No exit wound identified on the body.
  - -Direction: Genially front to back.
- 4. Multiple (eight) gunshot wounds of the lower extremities:
  - A. Indeterminate-range gunshot wound of the anterolateral right thigh:
    - -Entrance wound: Anterolateral right thigh.
    - -Projectile recovered from the deep musculature of the right buttock.
    - -No exit wound identified on the body.
    - -Direction: Right to left, slightly front to back and slightly upward.
  - B. Indeterminate-range gunshot wound of the anterolateral right thigh:
    - -Superficial graze gunshot wound of indeterminate entrance/exit.
    - -Anterior right thigh.
    - -No projectile recovered from body.
    - -Direction: Could not be determined.
  - C. Indeterminate-range gunshot wound of the posterolateral left thigh (proximal):
    - -Entrance wound: Posterolateral left thigh (proximal).
    - -Direction: Slightly left to right, back to front and upward.

## GINERAL ORIGINAL ORIG

### Ohio Attorney General's Office Bureau of Criminal Investigation

**Investigative Report** 



Officer Involved Critical Incident - 300 Wood Street Apt. A8, Mansfield, OH



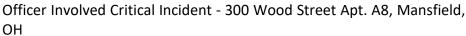
- D. Indeterminate-range gunshot wound of the lateral left thigh:
  - -Entrance wound: Lateral left thigh.
  - -Direction: Slightly left to right, back to front and upward.
- E. Indeterminate-range gunshot wound of the posterolateral left thigh (distal):
  - -Entrance wound: Posterolateral left thigh (distal).
  - -Direction: Slightly left to right, back to front, and upward.
- F. Indeterminate-range gunshot wound of the proximal anteromedial right thigh (superior):
  - -Entrance wound: Proximal anteromedial right thigh (superior).
  - -Projectile recovery: No projectile recovered from the body.
  - -Exit wound: Proximal medial right thigh (labeled "U" in photos).
  - -Direction: Right to left, front to back, with minimal vertical deviation.
- G. Indeterminate-range gunshot wound of the distal posterolateral right thigh:
  - -Entrance wound: Distal posterolateral right thigh.
  - -No projectile recovered from the body.
  - -Exit wound: Posteromedial right thigh.
  - -Direction: Right to left, back to front and slightly upward.
- H. Indeterminate-range superficial graze gunshot wound of the proximal anteromedial left lower leg:
  - -Superficial graze gunshot wound of indeterminate entrance/exit proximal anteromedial left lower leg.
  - -No projectile recovered from the body.

# THE STATE OF THE S

### Ohio Attorney General's Office Bureau of Criminal Investigation

**Investigative Report** 

#### 2021-1772





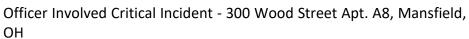
- -Direction: Could not be determined.
- I. Multiple (three) gunshot exit wounds of undetermined entrance:
  - -Medial left thigh.
  - -Proximal anteromedial right thigh (inferior).
  - -Proximal posteromedial left thigh.
- 5. Additional associated injuries:
  - A. Multiple superficial shrapnel injuries of the anterior right lower chest/right upper abdomen:
    - -Entrance wounds: Anterior right lower chest/right upper abdomen.
    - -Projectile fragments (quantity: two) recovered from the anterior right lower chest/right upper abdomen.
    - -No exit wounds identified on body.
    - -Direction: Generally front to back.
  - B. Possible superficial shrapnel injury versus needle puncture of the skin of the anterior left lower chest.
- 6. Additional injuries:
  - A. Superficial abrasions, some partially healed posterior left shoulder and left forearm.
  - B. Lacerations- left hand and left thigh.
  - C. Superficial incised wounds- left elbow, right forearm, right hand, left lower leg and right ankle.



## Ohio Attorney General's Office Bureau of Criminal Investigation

**Investigative Report** 







#### Toxicology:



A copy of the autopsy report is attached to this Investigative Report.